ARIZONA DEPARTMENT OF ADMINISTRATION TECHNOLOGY

Enterprise Email

February 17, 2019



Background

The Why





- Focused on running government at the speed of business
- Goal Council 5 created to provide a more efficient and accountable government to our citizens and taxpayers
- Designed to create efficiencies throughout state
- Desired a platform to increase communication and collaboration statewide
- Identified opportunities for statewide enterprise contracts

- State agencies using 30
 disparate and disconnected
 email platforms (Google,
 Microsoft, Groupwise, etc)
- Different pricing and contracts
- Google selected
- Governor's Office and Department of Administration have already migrated



Desired Benefits







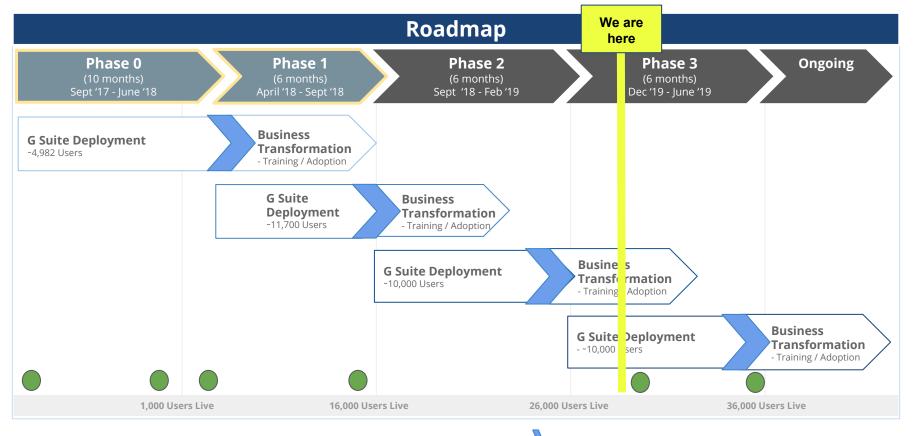
04 Enhanced contract transparency



Progress to date...

Overall Roll-Out Plan

ARIZONA DEPARTMENT OF ADMINISTRATION TECHNOLOGY



******Dates / Timeline are tentative ******

ITAC Review/Approval

Lessons Learned sessions





- Acupuncture
- Physical Therapy 2.
- Occupational Therapy/Athletic Training 3.
- Veterinary Medical Examining Board 4.
- 5. **Dispensing Opticians**
- Board of Homeopathic Medical Examiners 6.
- Board of Massage Therapy 7.
- Naturopathic Physicians Medical Board 8.
- Board of Optometry 9.
- 10. Forestry and Fire
- 11. Personnel Board
- 12. **Board of Podiatry Examiners**
- 13. Private Postsecondary Education
- Board of Respiratory Care Examiners 14.
- 15. **Board of Psychologist Examiners**
- 16. Arizona Medical Board
- 17. Nursing Board
- **Chiropractic Examiners** 18.
- Cosmetology 19.
- 20. **Behavioral Health Examiners Board**
- 21. **Dental Examiners Board**
- 22. Department of Homeland Security
- 23. **Funeral Board**
- 24. **Barber Board**
- 25. Board of Medical Examiners/Osteopath
- Nursing Care and Assisted Living Administrators 26.

27.	Office of the Governor	5
28.	Arizona Department of Administration	5
29.	Registrar of Contractors	5
30.	Navigable Stream Adjudication Commission	5
31.	Arizona Commission of African American Affairs	5
32.	Board of Tax Appeals	5
33.	Automobile Theft Authority	5
34.	Arizona Board of Fingerprinting	5
35.	Arizona Pioneers Home	6
36.	Department of Emergency & Military Affairs	6
37.	Industrial Commission of Arizona	6
38.	Department of Game & Fish	6
39.	Department of Real Estate	6
40.	Governor's Office of Highway Safety	6
41.	Arizona State Board of Technical Registration	6
42.	Board of Education	6
43.	Residential Utility Consumer Office	6
4.4		C

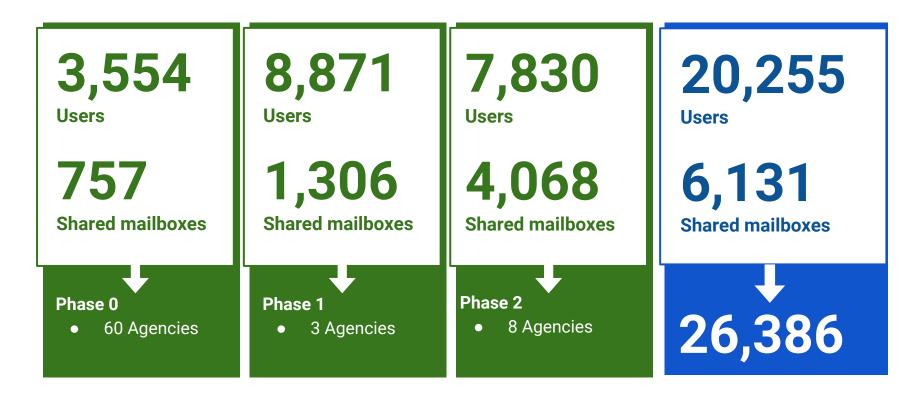
- 44. Board of Executive Clemency
- Arizona State Board for Charter Schools 45.
- Arizona State Mine Inspector 46.
- 47. Board of Equalization

- 48. Commission for the Deaf and Hard of Hearing
- School Facilities Board 49.
- 50. Board of Pharmacy
- 51. Peace Officer's Standards and Training Board

Arizona Office of Tourism
Office of Economic Opportunity
Arizona Historical Society
Arizona Exposition & State Fair
Department of Financial Institutions
Department of Insurance
Department of Liquor Licenses & Control
Arizona Lottery
Prosecuting Attorney's Advisory Council
Department of Corrections
Department of Health Services
State Parks
Arizona Department of Transportation
Arizona Heath Care Cost Containment System
Arizona Department of Juvenile Corrections
Department of Environmental Quality
State Land
Department of Housing
Department of Gaming
Department of Agriculture

Phase 0-2 Live Accounts





Security Update - New Security Features



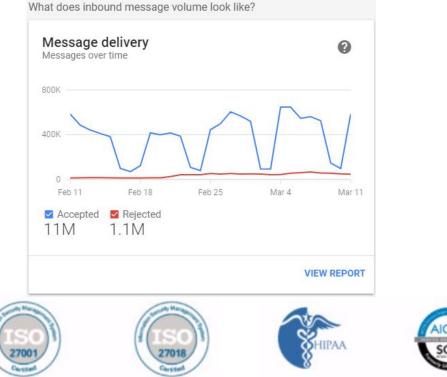
- New Safety Settings for attachments, links, images, and spoofing deployed for entire G-Suite environment
- Tentatively approved for beta testing of Drive file sharing with external users via PIN codes
- Virtru for Google Drive ready for production; will be implemented within the next month





Security Update - Statistics for the Last 30 Days

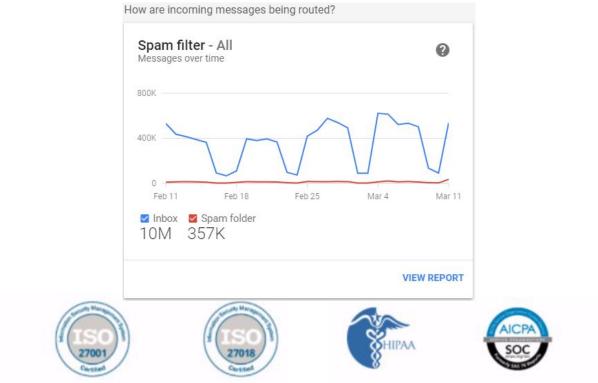
<u>Message Delivery</u>: Roughly 11 Million messages were accepted into the State's GSuite environment while roughly 1.1 million were rejected entirely from entering at all.





Security Update - Statistics for the Last 30 Days

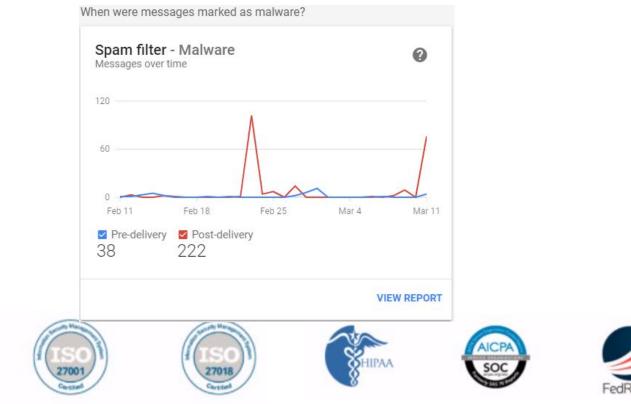
<u>Spam Filtering within State GSuite Environment</u>: Roughly 10 million were delivered into the end users' inboxes while approximately 328,000 were redirected to the Spam folders.





Security Update - Statistics for the Last 30 Days

Malware Detected. SPAM Filter - Pre-delivery and Post-delivery









Security Update - Continued

Current Compliance Updates:

- CJIS
- PUB 1075
- HIPAA

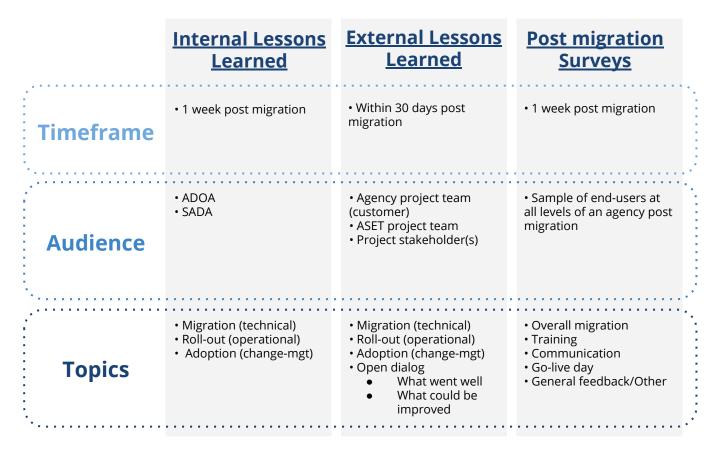




Continuous Improvement

Channels for feedback







Lessons Learned

Communications:

- Continue ongoing communications post-migration (newsletters, social media, etc)
- Create communications for apps and extensions
- Manage email communications through agency Comm Lead

Training:

- Emphasize mandatory training for end-users
- Have agency reps (IT or Champion Leads) at trainings to answer agency specific questions

Technical:

- Coordinate with agencies for no system updates weekend of Go Live
- Early provisioned IT teams for familiarity, collaboration, and critical app testing
- Admin Panel, Vault, Drive and Security sessions for agencies



Go Live Support

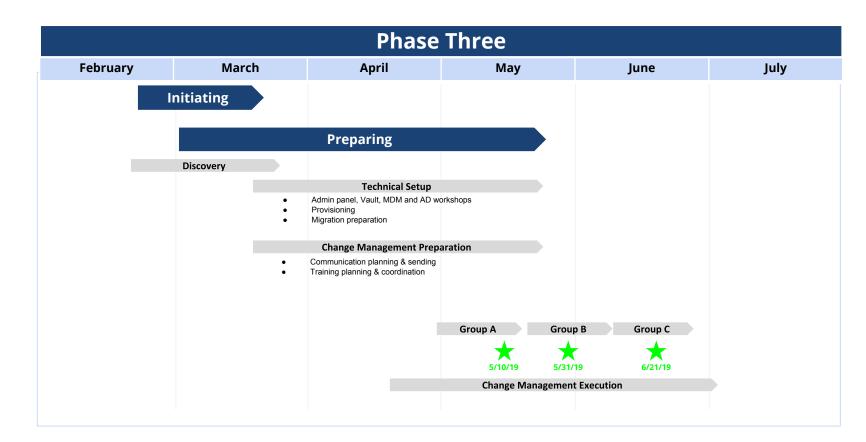
- Environmental summary provided to onsite support
- Onsite support from Google
- Onsite support from the project team
- Onsite support from state agencies already on platform
- Command centers for IT leads from agencies, ASET, and SADA
- Live trainings for end-users throughout the week
- Champions support throughout agencies
- White glove sessions for Executives
- Mobile device set-up instructions
- Live web sessions and queues for remote workers



Phase 3

High Level Plan





Phase III Agencies

- 1. Department of Economic Security -
 - Groups A & B
- 2. Department of Public Safety -
 - Groups A & B
- 3. Department of Revenue -
 - Groups A & B

4. 5. 6. 7.	Arizona State Retirement System School of Deaf & Blind First Things First Commission for Postsecondary Education
8.	Prescott Historical Society
9.	Clean Elections Commission
10.	Arizona Criminal Justice Commission
11.	Department of Veterans' Services
12.	Board of Accountancy
13.	Office of Ombudsman-Citizens Aide
14.	Commission on the Arts
15.	Department of Water Resources
16.	Office of Administrative Hearings
17.	Water Infrastructure Finance Authority
18.	Department of Child Safety

Financials

ARIZONA LEFAKIMENT OF ADMINISTRATION

	Five Year Life-Cycle Summary						
w Amondod PII	Cost Description	FY2018	FY2019	FY2020	FY2021	FY2022	Total
New Amended PIJ Financials (Phase 3) 4/17/19 ITAC	Development Costs	\$572,230*	\$1,901,776*	\$0	\$0	\$0	\$2,474,006
	Operational Costs	\$0	\$414,930	\$6,704,084	\$6,704,084	\$6,704,084	\$20,527,181
	Total Project Costs	\$572 <i>,</i> 230	\$2,316,706	\$6,704,084	\$6,704,084	\$6,704,084	\$23,001,187
			Five Yea	r Life-Cycle Summ	ary		
Amended PIJ	Cost Description	FY2018	FY2019	FY2020	FY2021	FY2022	Total
ncials (Phase 2)	Development Costs	\$652,630*	\$1,204,456*	\$0	\$0	\$0	\$1,857,086
24/18 ITAC	Operational Costs	\$0	\$414,930	\$4,624,143	\$4,624,143	\$4,624,143	\$14,287,358
	Total Project Costs	\$652,630	\$1,619,386	\$4,624,143	\$4,624,143	\$4,624,143	\$16,144,444
			Five Yea	r Life-Cycle Summ	ary		
Amended PIJ	Cost Description	FY2018	FY2019	FY2020	FY2021	FY2022	Total
cials (Phase 1)	Development Costs	\$652,630*	\$762,456*	\$0	\$0	\$0	\$1,415,085
18 ITAC	Operational Costs	\$0	\$25,020	\$2,779,717	\$2,779,717	\$2,779,717	\$8,364,171
	Total Project Costs	\$652,630	\$787,476	\$2,779,717	\$2,779,717	\$2,779,717	\$9,779,256
			Five Yec	ar Life-Cycle Summ	ary		
nded PIJ	Cost Description	FY2018	FY2019	FY2020	FY2021	FY2022	Total
ials (Phase 0)	Development Costs	\$667,753*	\$0	\$0	\$0	\$0	\$667,753
18 ITAC	Operational Costs	\$0	\$211,185	\$580,775	\$580,775	\$580,775	\$1,953,510
	Total Project Costs	\$667,753	\$211,185	\$580,775	\$580,775	\$580,775	\$2,621,263

21

Financials Cnt'd (projected full project)



Full project budget figures are based off an estimated 36,000 total mailboxes as per the original Google enterprise contract

Total mailbox estimate has adjusted upward as the project progressed to accommodate shared mailboxes

Updated financial estimates are presented as the project phases are brought before ITAC for approvals

All Phase Financial Estimate based on 36,000 Mailboxes							
Fiscal Year	PIJ Category	Development	Operational	Description			
2018	P&OS	\$237,700	\$0	User Migration to Google by Sada (Phase 0)* all agencies associated			
2018	L&M Fees	\$389,910	\$0	Single Sign On OKTA Initial Implementation (Up to 20,000 until Sept. 2019			
2018	L&M Fees	\$25,020	\$0	Doc Mngmt AODocs Initial Lic. Fee (500 ADOA users)			
2019	P&OS	\$1,173,600	\$0	User Migration to Google by Sada (Phase 1-3 est.)			
2019	L&M Fees	\$0	\$701,814	Single Sign On OKTA (Up to 20,000 until Sept 2019)			
2019	L&M Fees	\$316,156	\$25,020	Doc Mngmt AODocs yrs 2-5 (based on 7,500 adoption @\$42+tax/use			
2020	L&M Fees	\$0	\$4,093,770	Google Suite Licensing Cost			
2020	L&M Fees	\$0	\$701,814	Single Sign On OKTA			
2020	L&M Fees	\$0	\$341,175	Doc Mngmt AODocs yrs 2-5 (based on 7,500 adoption @\$42+tax/user)			
2021	L&M Fees	\$0	\$4,093,770	Google Suite Licensing Cost			
2021	L&M Fees	\$0	\$701,814	Single Sign On OKTA			
2021	L&M Fees	\$0	\$341,175	Doc Mngmt AODocs yrs 2-5 (based on 7,500 adoption @\$42+tax/user)			
2022	L&M Fees	\$0	\$4,093,770	Google Suite Licensing Cost			
2022	L&M Fees	\$0	\$701,814	Single Sign On OKTA			
2022	L&M Fees	\$0	\$341,175	Doc Mngmt AODocs yrs 2-5 (based on 7,500 adoption @\$42+tax/user)			
		\$2,142,385	\$16,137,111				

Five Year Life-Cycle Summary								
Cost Description	FY2018	FY2019	FY2020	FY2021	FY2022	Total		
Development Costs	\$652,630	\$1,489,756	\$0	\$0	\$0	\$2,142,385		
Operational Costs	\$0	\$726,834	\$5,136,759	\$5,136,759	\$5,136,759	\$16,137,111		
Total Project Costs	\$652,630	\$2,216,589	\$5,136,759	\$5,136,759	\$5,136,759	\$18,279,496		



For ITAC Approval

Phase III - February - June

- 1. Migration and Go-live of email and calendar for Phase III agencies Groups A & B
 - a. This includes Go Live for 14 agencies
 - b. This includes Groups A & B for DES, DOR and DPS

Questions?

ARIZONA DEPARTMENT OF ADMINISTRATION TECHNOLOGY